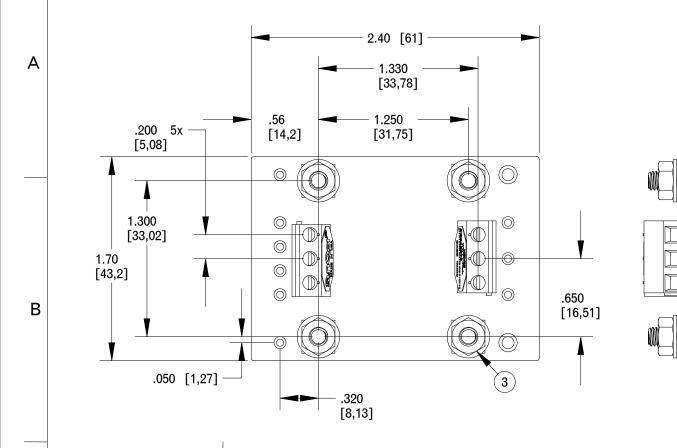
3

REV В


С

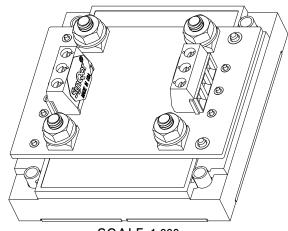
D

Е

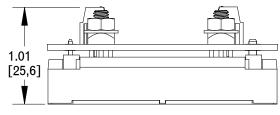


1

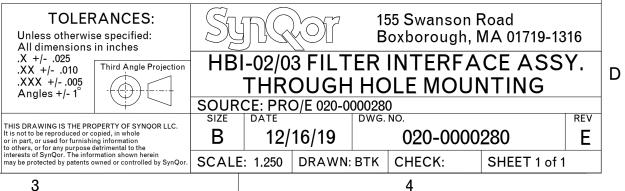








SCALE 1.000



С

D

NOTES: 1. CONSULT DATASHEET OF THE UNIT THAT THE INTERFACE BOARD IS / WILL BE MOUNTED TO FOR I/O DEFINITIONS, MOUNTING DIMENSIONS AND OPERATING PARAMETERS. 2. ALL DIMENSIONS IN INCHES (MM) TOLERANCES: X.XX \pm .02 IN. (X.X \pm .5mm) $X.XXX \pm .010$ IN. ($X.XX \pm .25$ mm) 3. TERMINALS 1, 3, 4, 8: M4 SCREW POST, MAX TORQUE 6 IN-LB (.7 Nm). 4. TERMINAL BLOCKS: WIRE SIZE 16-30 AWG, 13.5A MAX CURRENT PER TERMINAL, MAX TORQUE 4 IN-LB (.5 Nm) 5. FITS NORMAL, NON-THREADED AND FLANGED HALF BRICKS 6. ADAPTOR WEIGHT: 1.06 oz (30 g) 7. ROHS COMPLIANT

1

.52 [13,3]

2

.062 [1,57]

.08

[1,9]

2

4			
REVISIONS			
DESCRIPTION	DATE	APPROVED	
ADDED OVERALL HEIGHT PER ECO 14-1805	8 5/9/14	DS	
ADDED HBI-03 PER ECO 14-17962	6/5/14	DS	
4 PIN CONNECTOR TO 3 PIN PER ECO 15-20529	11/30/15	DS	A
ADDED NOTE 7: "ROHS COMPLIANT" PER ECO 19-26063	12/16/19	B. KELLY	
			1

В

С